

Status Report:

Sustainable Solar Housing

SHC / BCS 28 / 38:

Wellington NZ-17-21. Nov. 2003



Swiss Federal Office of Energy represented by: R. Hastings, AEU GmbH



#### **Contents**

- 1. Overview of Annex / Task
- 2. Progress last six months
- 3. Sample results
  - Analysis & optimiz.
  - LCA
  - Demonstration projects
- 4. Plans next six months
- 5. Issues for the ExCo



#### 1. Overview

**Duration**: April 2000 – April 2005

**Objective**: Market penetration of

sustainable solar housing

Means: - Buildings Docu.

- Design Handbook


- Demonstration Projects

- Workshops at Task end

**Scope**: - Energy

- Ecology

- Economy



### 2. Progress last six months

- Sub A Market analysis/stories and analysis material assembled.
- 12 redrafts of HB tech. chapters reviewed at Fraser Is. meeting.
- Analysis of 3 housing types in 3 climates as basis for the strategy chapters in HB in progress.
- Final report on analysis of 42 demo-projects in prog.
- Life Cycle Analyses of 3 case studies in progress.

# Expert meeting<sup>1</sup> participants from:

Austria Australia Belgium Brazil Canada Germany Iran Japan Malasia Norway New Zealand Sweden Switzerland

## **Meetings last 6 months:**

- LCA Workshop22. Sep. 2003 (Zürich CH)
- Subtask B: Analysis6-7. Oct. 2003 (Wallisellen CH)
- Expert Meeting<sup>1</sup>
   4-7. Nov. 2003
   (Fraser Island AUS)

# 3. Sample results from Subtasks




## Market Assessment Lead: NL and N

#### Goal:

Market penetration of sustainable solar housing.

#### Approach:

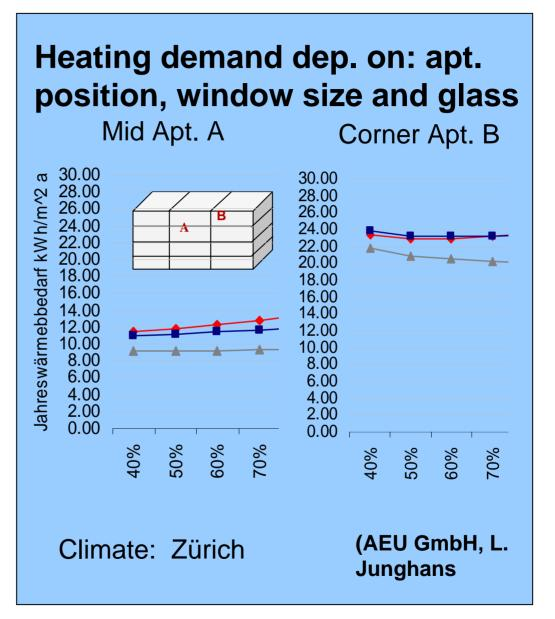
- learn from sucsesses and adapt to national markets.
- Present "Solution Sets" to builders in a convincing manner.



#### **Energy analysis**


- U-Wert Verglasung1.1
- U-Wert Verglasung
  0.7
- U-Wert Verglasung
  0.4



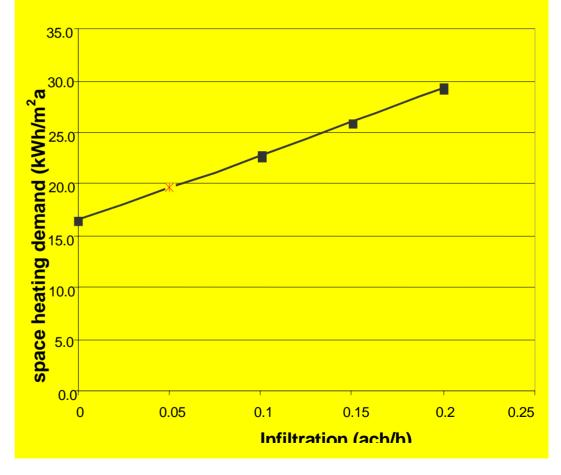


### **Quality Control**

An increase in infiltration from n= 0.05 to 0.20 (planned - built) increases heating demand by 50%!

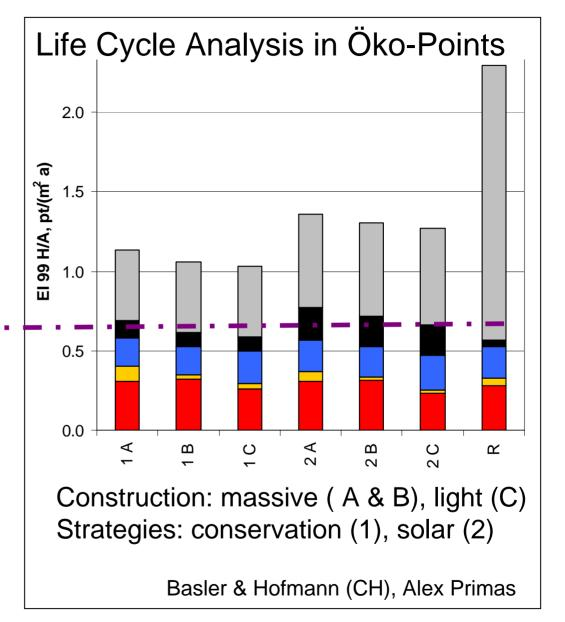


 Effect of air tightness on space heating demand of a SFH



# **Gray energy fraction of total:**

- Conventional house (R): 27%
- Passivhaus: 52-61%
- Betriebsenergie
- Heizung, WW, Lüftung, Solaranlage
- übrige Baustoffe
- Dämmung
- Massive Baustoffe







# **Demonstration Projects**

By Dec. 2003 10 Demo Projects on the Website:

http://www.iea-shc.org/





#### 4. Next six months:

- Full draft marketing Working Doc. done and ready for review.
- Modelling of TSS completed
- Handbk. Tech. chapters completed Strategy chapters drafted
- Working Doc. Life Cycle Analyses drafted
- Report on Sustainable Housing in Hot Climates drafted
- 5 additional brochures on internet
- Technical report of Subtask D Data Sets completed



## **Meetings next 6 months)**

- Jan. 2004 (Wallisellen, CH)
   Subt. B Analyses Group
- Jan. 2004 (Köln, D)LCA Group
- Apr. 2004 (Brussel)
   Expert Meeting
- Sep. 2004(UK oder N)
   Expert Meeting



#### 5. Issues for the ExCo

 Time and funding: for Subtask leaders to compile material into reports

- Subt. A: NL!

- Subt. B: S & CH

- Subt. C: N

- Subt. D: D

- LCA Group: D

- Hot Climates Group: AUS

for experts to complete and respond to requests

 Make use of the brochures from Subtask C: Demonstration Proj. www.iea-shc.org (T28 outcomes)



